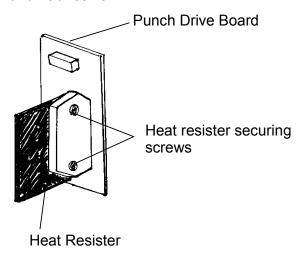
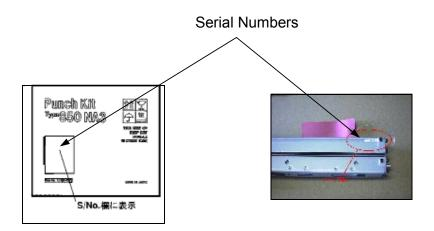
Model: Bellini – Punch Unit Date					)	No.: MA812001
Modified Article: P	unch Drive Board			Prepared	by: S. I	Hizen
From: Technical Services Dept., GTS Division						
Reason for	☐ Parts catalog correction	☐ Vendo	or cha	ange	☐ To n	neet standards
Modification: ☐ To facilitate assembly ☐ To improve		To improve reliability		(	)	
	☐ Part standardization	Other				

Old part number	New part number	Description	Q'ty	Int	Page	Index	Note
A812-5120	A812-5150	Punch Drive Board	1-1	X/O	3	20	

The heat resister securing screws of the Punch Drive Board have been locked in place with an adhesive.







**PAGE: 2/2** 

Model: Bellini – Punch Unit Date: 17-Oct-00 No.: MA812001

MODEL NAME	V/Hz	DESTINATION	CODE	SERIAL NO.
Punch Kit – Type 850 E4	N/A	Europe etc.	A812-30	3002346~
Punch Kit – Type 850 S4	N/A	Europe etc.	A812-31	3100392~
Punch Kit – Type 850 NA2	N/A	USA, Canada. South America	A812-32	3200536~
Punch Kit – Type 850 NA3	N/A	USA, Canada. South America	A812-57	5704510~
Punch Kit – Type 850 E2	N/A	Europe etc.	A812-67	6701754~

രത	пп
111121111	11 21
]@0	עעטי

**PAGE: 1/1** 

Model: Punch Unit Type 850			ate	ate: 22-May-02		No.: MA812002
Modified Article: Punch Unit				Prepared by: M.Matsuda		
From: Technical Services sec. Service Planning Dept.						
Reason for	☐ Parts catalog correction	☐ Vendor	r cha	ange	☐ To m	neet standards
<b>l</b> odification: ☐ To facilitate assembly ☐ To impro		prove reliability		(	)	
☐ Part standardization		☐ Other				

The Punch Unit has been modified to further ensure that the chads (paper scraps) are properly fed to the collection area without clogging.

Old part	New part	Description	Q'ty	Int	Page	Index	Note
number	number						
A8127116	A8127156	Punch Unit – 4 Holes (North	1	X/O	3	12	
		Europe)					
A8127112	A8127132	Punch Unit – 2 Holes (Europe)	1	X/O	3	12	
A8127113	A8127133	Punch Unit – 3 Holes	1	X/O	3	12	
A8127114	A8127134	Punch Unit – 4 Holes	1	X/O	3	12	
A8127117	A8127137	Punch Unit – 2 Holes (USA)	1	X/O	3	12	

Koe (Japan) Froduction							
MODEL NAME	V/Hz	DESTINATION	CODE	SERIAL NO.			
Punch Kit – Type 850 E4	N/A	Europe etc.	A812-30	3004708			
Punch Kit – Type 850 S4	N/A	Europe etc.	A812-31	From 2001 October Production			
Punch Kit – Type 850 NA2	N/A	USA, Canada. South America	A812-32	From 2001 October Production			
Punch Kit – Type 850 NA3	N/A	USA, Canada. South America	A812-57	5721294			
Punch Kit – Type 850 E2	N/A	Europe etc.	A812-67	From 2001 October Production			

തത	пп
160	IXI
1101101	11111

|--|

Model: Bellini Punch Unit Date				e: 20-Aug-02		No.: MA812003
Modified Article: Punch Unit - 3 Holes					by: M.	Matsuda
From: Technical Services sec. Service Planning Dept.						
Reason for	Parts catalog correction	☐ Vend	or ch	ange	☐ To n	neet standards
Modification:	☐ To facilitate assembly	☐ To improve rel		e reliability	(	)
	☐ Part standardization	Othe	r			

The Punch Unit has been modified to further ensure that the chads (scraps) are properly fed to the collection area without clogging.

Old part number	New part number	Description	Q'ty	Int	Page	Index	Note
A8127133	A8127173	Punch Unit – 3 Holes	1	X/O	3	12	

MODEL NAME	V/Hz	DESTINATION	CODE	SERIAL NO.
Punch Kit – Type	N/A	USA, Canada.	A812-57	5727072
850 NA3		South America		

വരി	ПΠ
(GO	LnJ

Modification:

## **M**odification **B**ulletin

Model: Bellini Punch Unit			te: 7-Aug-02	No.: MA812004
Modified Article: Punch Unit				d by: M. Matsuda
From: Technical Services sec. Service Planning Dept.				
Reason for	Parts catalog correction	☐ Vendor change		☐ To meet standards
Modification:	☐ To facilitate assembly	☐ To impro	ve reliability	( )

**PAGE: 1/1** 

The Punch Unit has been modified to further ensure that the chads (scraps) are properly fed to the collection area without clogging.

Other

☐ Part standardization

Old part number	New part number	Description	Q'ty	Int	Page	Index	Note
A8127132	A8127172	Punch Unit – 2 Holes (Europe)	1	X/O	3	12	
A8127137	A8127177	Punch Unit – 2 Holes (USA)	1	X/O	3	12	
A8127134	A8127174	Punch Unit – 4 Holes	1	X/O	3	12	
A8127156	A8127176	Punch Unit – 4 Holes (North	1	X/O	3	12	
		Europe)					

Koe (Japan) Froduction							
MODEL NAME	V/Hz	DESTINATION	CODE	SERIAL NO.			
Punch Kit – Type 850 E4	N/A	Europe etc.	A812-30	3005405			
Punch Kit – Type 850 S4	N/A	Europe etc.	A812-31	3101082			
Punch Kit – Type 850 NA2	N/A	USA, Canada. South America	A812-32				
Punch Kit – Type 850 NA3	N/A	USA, Canada. South America	A812-57	5727870			
Punch Kit – Type 850 E2	N/A	Europe etc.	A812-67	6705257			

$\sim$	пп
(GO	II N I

1	PAGE: 1/1
-02	No : MA812005

Model: Punch Unit for Bellini Date			te: 3-Oct-02		No.: MA812005	
Modified Article: Punch Unit - 3 Holes				Prepared by: M. Matsuda		
From: Technical Services sec. Service Planning Dept.						
Reason for	Parts catalog correction	☐ Vendor cha		ange	☐ To m	neet standards
Modification: ☐ To facilitate assembly ☐ To improve		☐ To improve reliability		(	)	
	☐ Part standardization	Othe	r			

The Punch Unit has been modified to minimize the scattering of paper punch holes (chads).

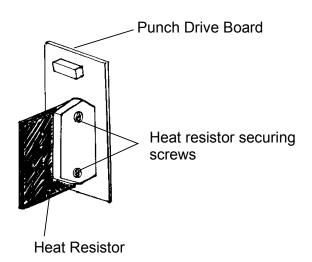
Old part number	New part number	Description		Int	Page	Index	Note
A8127173	A8127183	Punch Unit – 3 Holes	1	X/O	3	12	

111 = (0 0) 0 0 11 1 0 0				
MODEL NAME	V/Hz	DESTINATION	CODE	SERIAL NO.
Punch Kit – Type	N/A	USA, Canada.	A812-57	5727870
850 NA3		South America		

Model: Bellini Punch Unit			e: 28-Oct-02		No.: MA812006
Modified Article: Punch Drive Board				by: M.	Matsuda
From: Technical Services sec. Service Planning Dept.					
Reason for	☐ Parts catalog correction	☐ Vendor ch	nange	☐ To n	neet standards
Modification:	☐ To facilitate assembly	☐ To improve reliability		(	)
	☐ Part standardization	Other			

Old part	New part	Description	Q'ty	Int	Page	Index	Note
number	number						
A8125150	A8125160	Punch Drive Board	1	X/O	3	20	

To improve the reliability of the heat resistor securing screw lock, the punch drive board unit has been modified.



NOL (Japan) i roduction							
MODEL NAME	V/Hz	DESTINATION	CODE	SERIAL NO.			
Punch Kit – Type 850 E4	N/A	Europe etc.	A812-30	3003122			
Punch Kit – Type 850 S4	N/A	Europe etc.	A812-31	3100699			
Punch Kit – Type 850 NA2	N/A	USA, Canada. South America	A812-32	3201701			
Punch Kit – Type 850 NA3	N/A	USA, Canada. South America	A812-57	5718042			
Punch Kit – Type 850 E2	N/A	Europe etc.	A812-67	6703074			

# RIGOH

Modification:

## Modification Bulletin

Model: Bellini Punch Unit Da			ate: 28-Nov-02		No.: MA812007
Modified Article: P	Prepared	Prepared by: M. Matsuda			
From: Technical Ser	vices sec. Service Planning De	ept.			
Reason for	☐ Parts catalog correction ☐ Vendor ch		change	☐ To n	neet standards
Modification:	☐ To facilitate assembly ☐ To improve		ve reliability	(	)

**PAGE: 1/1** 

The Punch Unit has been modified to minimize the scattering of paper punch holes (chads).

 $\hfill \square$  Part standardization

Old part	New part	Description	Q'ty	Int	Page	Index	Note
number	number	Describility Olleles (Ferress)	4	V//O	0	40	
A8127172	A8127182	Punch Unit – 2 Holes (Europe)	1	X/O	3	12	
A8127177	A8127187	Punch Unit – 2 Holes (USA)	1	X/O	3	12	
A8127174	A8127184	Punch Unit – 4 Holes	1	X/O	3	12	
A8127176	A8127186	Punch Unit – 4 Holes (North Europe)	1	X/O	3	12	

NOL (bapan) i rodaction							
MODEL NAME	V/Hz	DESTINATION	CODE	SERIAL NO.			
Punch Kit – Type 850 E4	N/A	Europe etc.	A812-30	3005682			
Punch Kit – Type 850 S4	N/A	Europe etc.	A812-31	3101109			
Punch Kit – Type 850 NA2	N/A	USA, Canada. South America	A812-32	3202101			
Punch Kit – Type 850 NA3	N/A	USA, Canada. South America	A812-57	5728104			
Punch Kit – Type 850 E2	N/A	Europe etc.	A812-67	6705442			

P	4	G	Ε	:	1	ľ	1
---	---	---	---	---	---	---	---

Model: Bellini Punch Unit Date				e: 8-May-03		No.: MA812008	
Modified Article: P	unch Head	Prepared by: S. Orita					
From: 2nd Tech Support Sec. Service Support Dept.							
Reason for	☐ Parts catalog correction ☐ Vendor		or ch	ange	☐ To n	o meet standards	
Modification:	☐ To facilitate assembly	☐ To improve reli		e reliability	(	)	
☐ Part standardization		Othe	r				

The Punch Heads have been registered as individual service parts so that the entire Punch Unit does not need to be replaced in the field when only the head fails.

Old part	New part	Description	Q'ty	Page	Index	Note
number	number					
	A8129501	Punch Head – 8 mm (NA) (1pc)	1	3	*33	
	A8129502	Punch Head – 6.5 mm (EU) (1pc)	1	3	*33	

\* New Index

#### Note:

The service part Punch Heads are different from those fitted in production machines. Specifically, the service part is gold and the production unit part is silver.

For details, please refer to RTB No. RA294061.

1102 (dapan) i roddollon							
MODEL NAME	V/Hz	DESTINATION	CODE	SERIAL NO.			
Punch Kit – Type 850 E4	N/A	Europe etc.	A812-30	Service Parts Only			
Punch Kit – Type 850 S4	N/A	Europe etc.	A812-31	Service Parts Only			
Punch Kit – Type 850 NA2	N/A	USA, Canada. South America	A812-32	Service Parts Only			
Punch Kit – Type 850 NA3	N/A	USA, Canada. South America	A812-57	Service Parts Only			
Punch Kit – Type 850 E2	N/A	Europe etc.	A812-67	Service Parts Only			